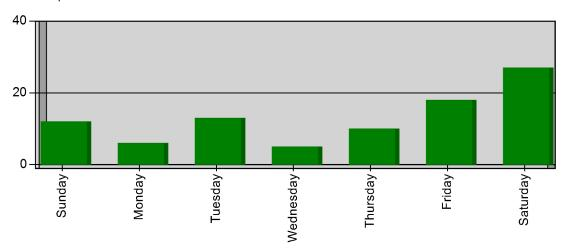
Aurora, OR

This report was generated on 5/8/2024 8:23:11 AM



Incidents by Day of the Week for Date Range

Start Date: 03/01/2024 | End Date: 03/31/2024



DAY OF THE WEEK	# INCIDENTS
Sunday	12
Monday	6
Tuesday	13
Wednesday	5
Thursday	10
Friday	18
Saturday	27

TOTAL

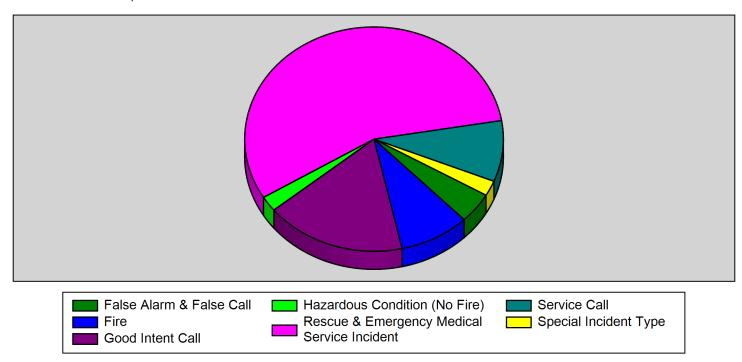
Aurora, OR

This report was generated on 5/8/2024 8:23:56 AM



Major Incident Types by Month for Date Range

Start Date: 03/01/2024 | End Date: 03/31/2024



INCIDENT TYPE	MAR	TOTAL
False Alarm & False Call	4	4
Fire	8	8
Good Intent Call	16	16
Hazardous Condition (No Fire)	2	2
Rescue & Emergency Medical Service Incident	51	51
Service Call	8	8
Special Incident Type	2	2
Total	91	91

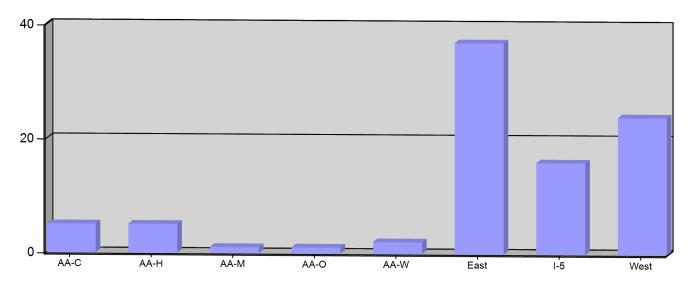
Aurora, OR

This report was generated on 5/8/2024 8:24:29 AM



Incident Count per Zone for Date Range

Start Date: 03/01/2024 | End Date: 03/31/2024



ZONE	# INCIDENTS
AA-C - Assist Agency-Canby	5
AA-H - Assist Agency-Hubbard	5
AA-M - Assist Agency-Molalla	1
AA-O - Assist Agency-OTHER	1
AA-W - Assist Agency-Woodburn	2
East - East of I-5	37
I-5 - On Interstate 5	16
West - West of I-5	24

TOTAL: 91

Page # 1 of 1

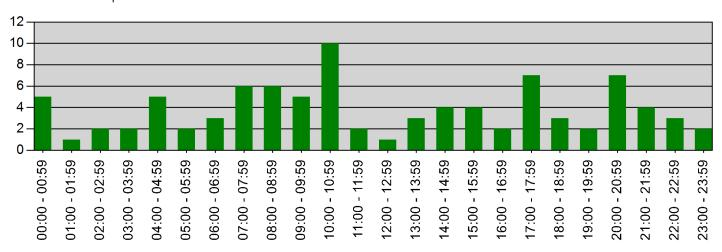
Aurora, OR

This report was generated on 5/8/2024 8:25:31 AM



Incidents by Hour for Date Range

Start Date: 03/01/2024 | End Date: 03/31/2024



of CALLS
5
1
2
2
5
2
3
6
6
5
10
2
1
3
4
4
2
7
3
2
7
4
3
2

Page # 1 of 1