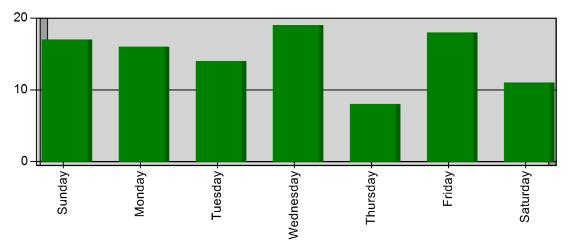
Aurora, OR

This report was generated on 8/8/2024 6:52:03 AM



Incidents by Day of the Week for Date Range

Start Date: 07/01/2024 | End Date: 07/31/2024



DAY OF THE WEEK	# INCIDENTS
Sunday	17
Monday	16
Tuesday	14
Wednesday	19
Thursday	8
Friday	18
Saturday	11
TOTAL	103



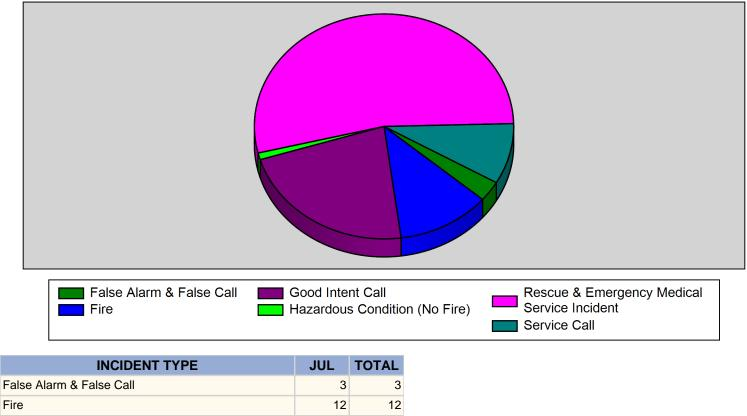
Aurora, OR

This report was generated on 8/8/2024 6:52:40 AM



Major Incident Types by Month for Date Range

Start Date: 07/01/2024 | End Date: 07/31/2024



Fire	12	12
Good Intent Call	23	23
Hazardous Condition (No Fire)	1	1
Rescue & Emergency Medical Service Incident	55	55
Service Call	9	9
Total	103	103



Only REVIEWED incidents included

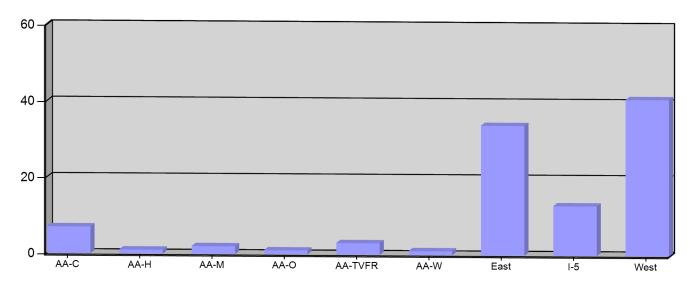
Aurora, OR

This report was generated on 8/8/2024 6:53:30 AM



Incident Count per Zone for Date Range

Start Date: 07/01/2024 | End Date: 07/31/2024



ZONE	# INCIDENTS
AA-C - Assist Agency-Canby	7
AA-H - Assist Agency-Hubbard	1
AA-M - Assist Agency-Molalla	2
AA-O - Assist Agency-OTHER	1
AA-TVFR - Assist Agency-TVFR	3
AA-W - Assist Agency-Woodburn	1
East - East of I-5	34
I-5 - On Interstate 5	13
West - West of I-5	41
TOTAL:	103

Zone information is defined on the Basic Info 3 screen of an incident. Only REVIEWED incidents included. Archived Zones cannot be unarchived.



emergencyreporting.com Doc Id: 270 Page # 1 of 1

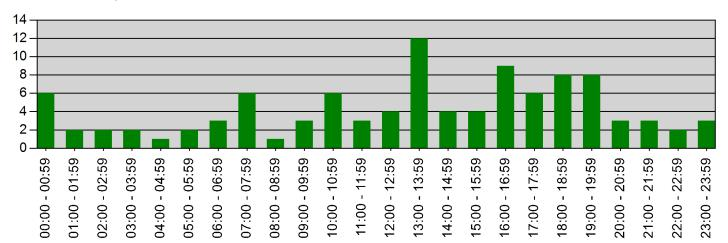
Aurora, OR

This report was generated on 8/8/2024 6:54:07 AM



Incidents by Hour for Date Range

Start Date: 07/01/2024 | End Date: 07/31/2024



HOUR	# of CALLS
00:00 - 00:59	6
01:00 - 01:59	2
02:00 - 02:59	2
03:00 - 03:59	2
04:00 - 04:59	1
05:00 - 05:59	2
06:00 - 06:59	3
07:00 - 07:59	6
08:00 - 08:59	1
09:00 - 09:59	3
10:00 - 10:59	6
11:00 - 11:59	3
12:00 - 12:59	4
13:00 - 13:59	12
14:00 - 14:59	4
15:00 - 15:59	4
16:00 - 16:59	9
17:00 - 17:59	6
18:00 - 18:59	8
19:00 - 19:59	8
20:00 - 20:59	3
21:00 - 21:59	3
22:00 - 22:59	2
23:00 - 23:59	3



Only REVIEWED incidents included