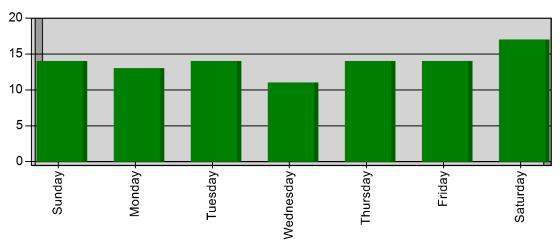
Aurora, OR

This report was generated on 10/8/2024 2:11:39 PM



Incidents by Day of the Week for Date Range

Start Date: 09/01/2024 | End Date: 09/30/2024



DAY OF THE WEEK	# INCIDENTS
Sunday	14
Monday	13
Tuesday	14
Wednesday	11
Thursday	14
Friday	14
Saturday	17
TOTAL	97



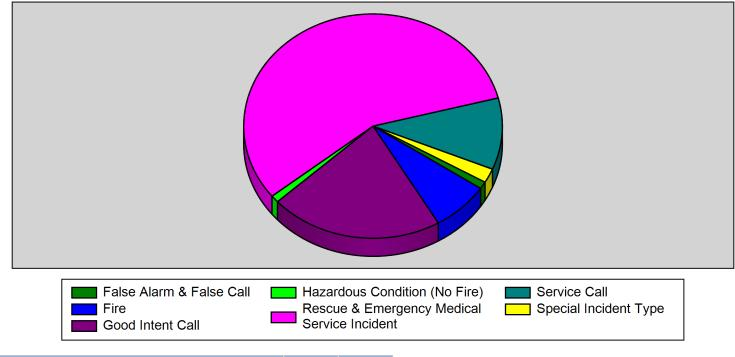
Aurora, OR

This report was generated on 10/8/2024 2:12:03 PM



Major Incident Types by Month for Date Range

Start Date: 09/01/2024 | End Date: 09/30/2024



INCIDENT TYPE	SEP	TOTAL
False Alarm & False Call	1	1
Fire	7	7
Good Intent Call	21	21
Hazardous Condition (No Fire)	1	1
Rescue & Emergency Medical Service Incident	55	55
Service Call	10	10
Special Incident Type	2	2
Total	97	97



emergencyreporting.com Doc Id: 495 Page # 1 of 1

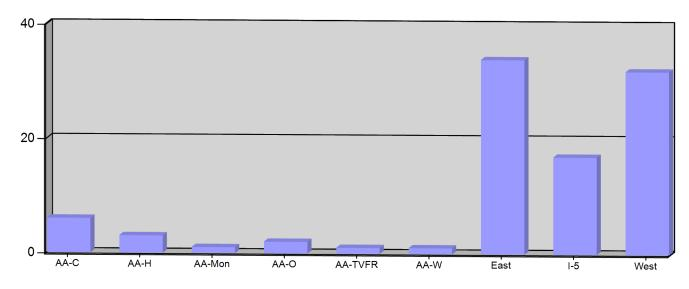
Aurora, OR

This report was generated on 10/8/2024 2:12:21 PM



Incident Count per Zone for Date Range

Start Date: 09/01/2024 | End Date: 09/30/2024



ZONE	# INCIDENTS
AA-C - Assist Agency-Canby	6
AA-H - Assist Agency-Hubbard	3
AA-Mon - Assist Agency-Monitor	1
AA-O - Assist Agency-OTHER	2
AA-TVFR - Assist Agency-TVFR	1
AA-W - Assist Agency-Woodburn	1
East - East of I-5	34
I-5 - On Interstate 5	17
West - West of I-5	32
TOTAL:	97

Zone information is defined on the Basic Info 3 screen of an incident. Only REVIEWED incidents included. Archived Zones cannot be unarchived.



emergencyreporting.com Doc Id: 270 Page # 1 of 1

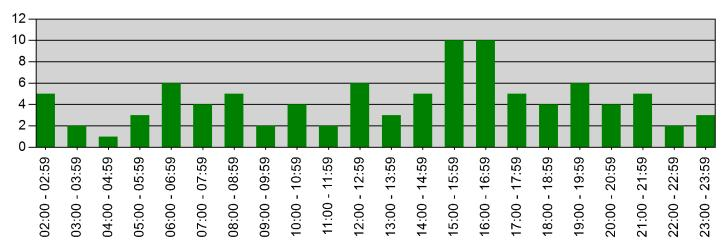
Aurora, OR

This report was generated on 10/8/2024 2:12:36 PM



Incidents by Hour for Date Range

Start Date: 09/01/2024 | End Date: 09/30/2024



HOUR	# of CALLS
02:00 - 02:59	5
03:00 - 03:59	2
04:00 - 04:59	1
05:00 - 05:59	3
06:00 - 06:59	6
07:00 - 07:59	4
08:00 - 08:59	5
09:00 - 09:59	2
10:00 - 10:59	4
11:00 - 11:59	2
12:00 - 12:59	6
13:00 - 13:59	3
14:00 - 14:59	5
15:00 - 15:59	10
16:00 - 16:59	10
17:00 - 17:59	5
18:00 - 18:59	4
19:00 - 19:59	6
20:00 - 20:59	4
21:00 - 21:59	5
22:00 - 22:59	2
23:00 - 23:59	3



emergencyreporting.com Doc Id: 19 Page # 1 of 1